



50th Anniversary of Title IX

June 23, 2022, will mark the 50th anniversary of passage of Title IX of the Education Amendments of 1972. Arguably one of the most significant pieces of civil rights legislation in America's history, Title IX prohibits discrimination on the basis of sex in all programs or activities in all federally funded educational institutions including high schools and middle schools.

Career and Technical Education (CTE) in West Virginia

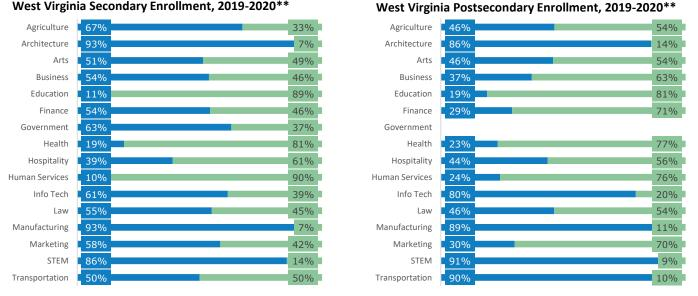
CTE provides secondary and postsecondary students with academic and technical skills and knowledge to prepare for the current and future workforce. To realize our business, economic, and human potential, we must close equity gaps by gender, race and ethnicity, and special population status in high-skill, high-wage, programs of study.

CTE ENROLLMENT BY GENDER, 2019-2020 ¹		ουτςο	OUTCOMES, 2020-2021 school year ²				
	30,047 Male	88%	of West Virginia high school students participating in CTE programs graduated				
		60%	of CTE high school students received Post-Program Placement				
	29,448 Female	35%	of West Virginia CTE postsecondary students earned a credential, certificate, or degree				
CTE ENROLLMENT BY RACE, 2019-2020 ¹							
Se	econdary	0.1%	AMERICAN INDIAN/ ALASKAN NATIVE	0.3%	Postsecondary		
		0.6%	ASIAN	0.6%			
		4.0%	BLACK	4.9%			
	V	1.6%	HISPANIC/LATINO	2.1%	\mathbb{V}		
		0.0%	PACIFIC ISLANDER	0.1%			
		91.7%	WHITE	86.5%			
		2.1%	2+ or OTHER	2.2%			

State Concentrator Enrollment by Career Cluster¹

Male Female

West Virginia Secondary Enrollment, 2019-2020**



Workforce Innovation and Opportunity Act (WIOA)

The Workforce Investment Act (P.L. 105-220) was enacted in 1998 and was last reauthorized by the Workforce Innovation and Opportunity Act (WIOA) (P.L. 113-128) in 2014. WIOA is the primary federal legislation governing federal workforce development programs. It is designed to help job seekers access employment, education, training, and support services to succeed in the labor market and to match employers with the skilled workers they need to compete in the global economy.

United States 2020-2021 ³	(\$) \$2,459,907,0 Funds Expen	-	1,486,250 Men	9 1,497,458 Women
West Virginia	\$ 16,445,691	-	8,293	5,430
2020-2021 ³	Funds Exper		Men	Women

PARTICIPATION, by age, 2020-2021³

	Under 16	16-18	19-24	25-44	45-54	55-59	60+
National	6,231	102,903	429,635	1,374,020	529,053	249,042	322,972
West Virginia	23	632	2,555	7,103	2,860	1,053	1,127

PARTICIPATION, by race and ethnicity, 2020-2021³

	AI/AN	Asian	Black	Hispanic/ Latino	NH/PI	White	More than one
National	72,616	94,544	747,805	586,785	28,425	1,670,676	69,622
West Virginia	52	28	523	103	17	10,151	31

*Total participants may not be a sum of Men and Women due to self reporting.

** Secondary and postsecondary enrollment data reflect data that met DOE and DOL reporting standards

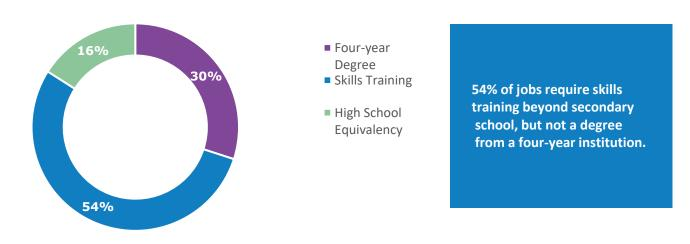
Education and Workforce Development Connections⁴

	Does the charge of the state workforce board	Does the state publicly identify	Does the state provide workforce development funding through				
	or council that and publish hi connects education to demand workforce occupations a development go required beyond the credentials for requirements of occupations/je WIOA?		The department of labor and/or economic development?	The state education agency?	The state higher education office?	The community and/or technical college system?	
West Virgini	ia No	Yes	Yes	Yes	Yes	Yes	

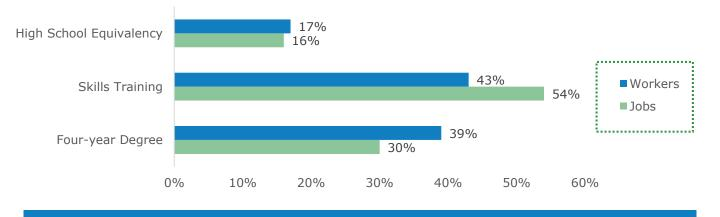
Middle Skill Jobs⁵

Many in-demand jobs that offer family-sustaining wages in the United States require skills training beyond a high school, but not a 4-year degree. But too few of America's workers have had access to the skills training necessary to fill these jobs.

West Virginia's Jobs by Education Requirement, 2018



West Virginia's Jobs and Workers by Education Level, 2018



Community College Funding Gap

Community colleges offer a vital and affordable career pathway and vocational training, an entry point to a 4-year degree, and an opportunity for High school students to earn college credits through dual enrollment. Because these colleges disproportionately serve low-income students and students of color, they support social mobility and the health of the U.S. economy. Yet, they receive \$8,800 less in education revenue per student enrolled than 4-year institutions.⁶

REVENUE GAP, state vs national⁷

Revenue gap between four-year institutions and two-year institutions per full-time enrolled student, by state (in thousands USD)



Dual Enrollment Pathways⁸

Dual enrollment allows students to try out different career paths, which increases engagement and success. Dual enrollment students, particularly low-income and male students, are more likely to earn a high school diploma, enroll in a bachelor's program, and enroll in college full time. Yet, research shows that student outcomes vary substantially by state and often by income.

Percentage of High-School Dual-Enrollment Students Who Completed Any Award								
	First attended a comm	unity college	First attended a 4-year college					
West Virginia United States		West Virginia	United States					
Lower income	30%	43%	52%	58%				
Higher Income	N/A	50%	N/A	71%				

State Actions on Coronavirus Relief Funds⁹

Coronavirus Relief Funds have infused governments with financial resources to respond and recover from the pandemic and avoid deep budget cuts and depleted reserves. Below is how West Virginia plans to spend its funds to support education.

• Information not available

The ESSER Fund of \$122 billion supports efforts to safely and equitably reopen K-12 schools and expand opportunity for students who need it most. These funds were made available to state educational agencies (SEAs) for distribution.



West Virginia ESSER Funds received¹⁰

\$761,960,095

Sources

1. Perkins V Enrollment Data, Perkins Collaborative Resource Network, https://cte.ed.gov/dataexplorer/build_enrollment

2. State Profiles, Perkins Collaborative Resource Network https://cte.ed.gov

3. WIOA Title I and III Annual Report Data: Program Year 2020, U.S. Department of Labor,

https://www.dol.gov/agencies/eta/performance/results (National and State Summaries)

4. 50-State Comparison: Education and Workforce Development Connections, Education Commission of the States, https://www.ecs.org/50-state-comparison-education-and-workforce-development-connections/

5. The Skills Mismatch, National Skills Coalition, https://nationalskillscoalition.org/skills-mismatch/

6. An Introduction to Community Colleges and Their Students, Community College Research Center, Teachers College, Columbia University, <u>https://ccrc.tc.columbia.edu/media/k2/attachments/introduction-community-colleges-students.pdf</u>

7. The \$78 Billion Community College Funding Shortfall, Center for American Progress, https://www.americanprogress.org/article/78-billion-community-college-funding-shortfall/

8. What Happens to Students Who Take Community College "Dual Enrollment" Courses in High School?, Community College Research Center, Teachers College, Columbia University, <u>https://ccrc.tc.columbia.edu/publications/what-happens-community-college-dual-enrollment-students.html</u>

9. State Actions on Coronavirus Relief Funds, National Conference of State Legislatures, <u>https://app.powerbi.com/view?r=eyJrljoiMTcyNGQ5ZmUtNTY3Mi00YjViLTgyNjMtZjk1NzVkYTUyZGUzI</u> <u>iwidCl6ljM4MmZiOGlwLTRkYzMtNDEwNy04MGJkLTM10TViMjQzMmZhZSIsImMi0jZ9&pageName=ReportSection</u> 10. ARP ESSER State Plans, Office of Secondary Education, <u>https://oese.ed.gov/offices/education-stabilization-fund/elementary-secondary-school-emergency-relief-fund/stateplans/</u>